

KIM REYNOLDS, GOVERNOR

ADAM GREGG, LT. GOVERNOR

Broadband Map v5 Resident Challenge Instructions

The following instructions are provided for residents seeking to challenge the State of Iowa Broadband Availability Map v5 ("Map v5") (published at https://ocio.iowa.gov/broadband-availability-map-version-5). Communities and Communication Service Providers who wish to challenge Map v5 can access the challenge form https://ocio.iowa.gov/sites/default/files/ at documents/2022/08/community and provider challenge form.xlsx.

Instructions to use the form can be found at https://ocio.iowa.gov/sites/default/files/documents/2022/08/map v5 community provider challenge instructions.pdf.

The challenge window is 30 calendar days; all challenges must be received by September 2, 2022. The Map, and the conditions it reports, serves to inform the eligibility of locations for future grant funding to internet providers to subsidize buildout. Ultimately, it is the eligibility criteria established by those future grant programs that will determine the final eligibility of any address location for grant-funded buildout. Challenging information reflected on Map v5 may or may not impact the eligibility of a location to receive future grant funding. Further, the OCIO does not guarantee that the eligibility for any location will result in future buildout. Future buildout to a location is contingent solely on a communications service provider's ability to provide service.

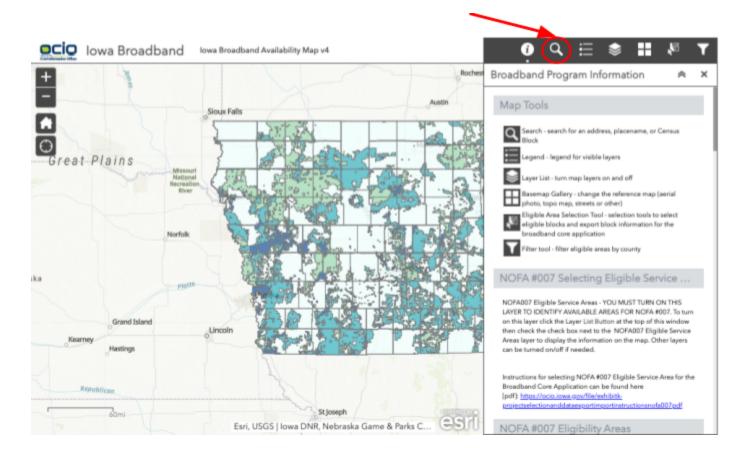
Every address is designated either "likely eligible" or "likely ineligible." This points to a location's preliminary status as to eligibility under a future grant offering. These designations consider the following conditions:

- Speed and Technology Type existing reported speeds of 100/20 where offered via wireline service are considered. (Note: please see the <u>Special Statement on Broadband</u> <u>Map v5 and Federal Program Eligibility.</u>)
- 2. Previous Incentive disqualifying prior federal or state incentives are considered.
- 3. Reliability reliability and consistency of existing service is considered. (Note: initially all reported service on Map v5 is presumptively considered reliable and consistent. Supporting evidence must be provided by a challenger to change the eligibility determination on the basis of reliability and consistency.)

How to Challenge the Map:

Residents may challenge Map v5 to report conditions of service at their home or business address. A resident must submit their challenge by visiting Map v5 published at https://ocio.iowa.gov/broadband-availability-map-version-5 and finding their address on the Map. After reviewing the service reported at that address, a resident can submit their challenge via a link in the pop-up.

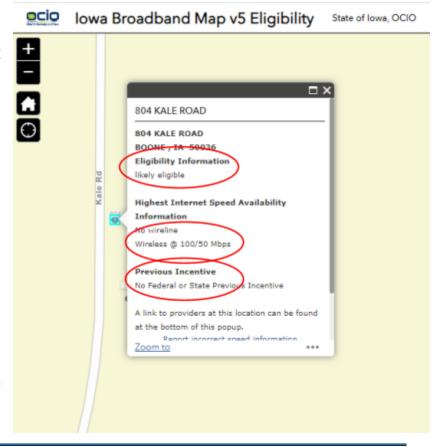
To find an address on Map v5, click the magnifying glass, enter the address, and click Enter.



Note: If you are unable to find the address in question, stop here. Please fill out the form at the following link: https://geosurveys.iowa.gov/addmissing/.

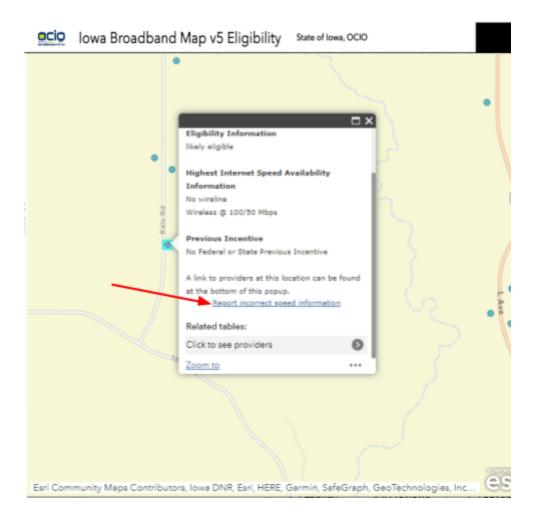


Click on or near the dot at the address find broadband to information for reported that location. If you don't get a pop-up, double-click to zoom in and try clicking the dot again. Here you'll find the highest internet speed available and the technology type that provides that speed. You'll also find whether a provider already has a federal or state grant to build out to your location. This is called a Previous Incentive. If your location has a previous incentive, then a provider is already under a federal or state agreement to build out to your area. The Office may not have information about this future buildout.



To see which internet providers reportedly offer service to your address, scroll to the bottom of the pop-up and click "Click to see providers" under the Related tables header. To challenge whether reported service is actually provided at the address, you must contact each provider listed to verify that service cannot be facilitated to your address prior to submitting the challenge.

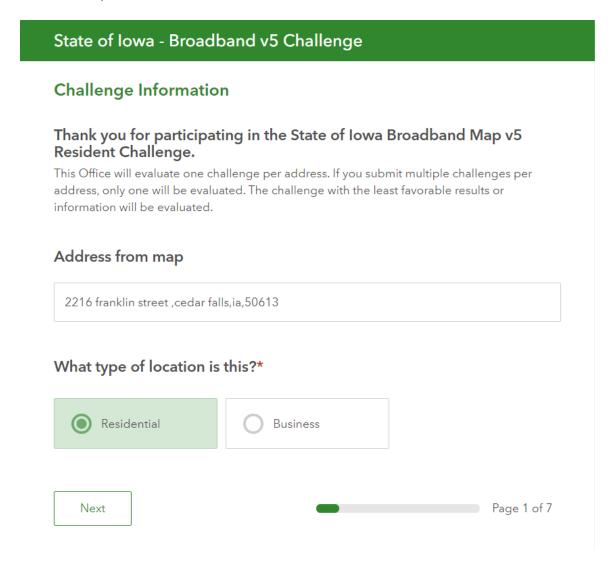
To submit a challenge, scroll down the pop-up and click the link "Report incorrect speed information" to access the web-based challenge form for residents.



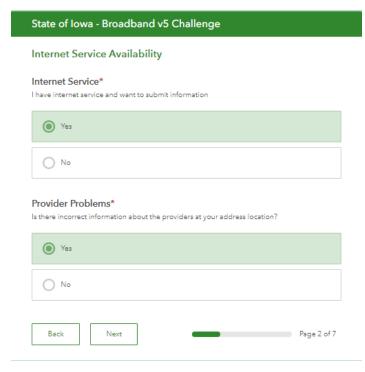
The Broadband v5 Challenge Form

You will then be taken to the challenge form. You can find instructions regarding how to use the form below, or you can watch the Video For Resident Challenges published at https://ocio.iowa.gov/broadband-availability-map-version-5 to find more information about completing this form.

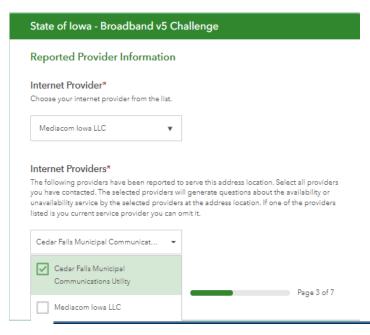
The challenge form will pre-populate with the address clicked on the Map. Choose Residential or Business, and click Next.



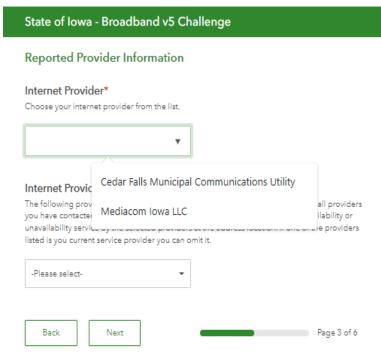
On the next page you'll indicate whether or not you currently have internet service and whether the information on the Map is incorrect.



1. The selected providers will generate questions about the availability or unavailability of service by the selected providers at the address location. If one of the providers listed is your current service provider, please do not check it here.



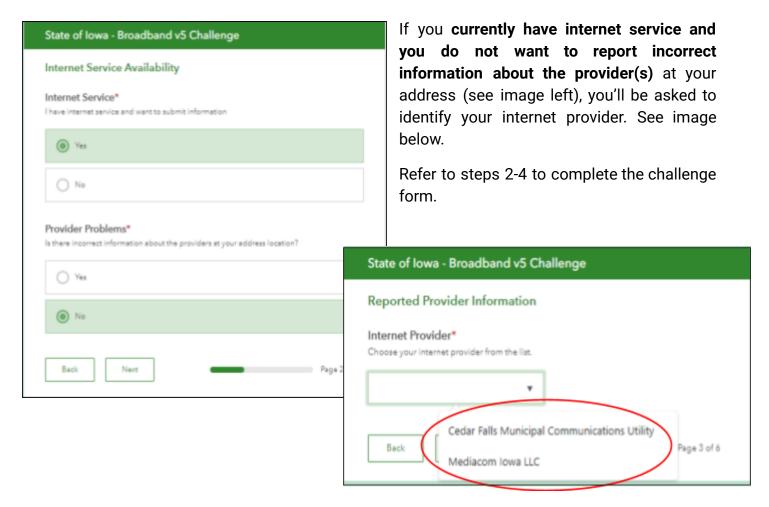
If you currently have internet service and you want to report incorrect information about the provider(s) at your address (see image left), you'll be asked to choose your provider from a drop-down menu and identify all providers who have been contacted. See images below.

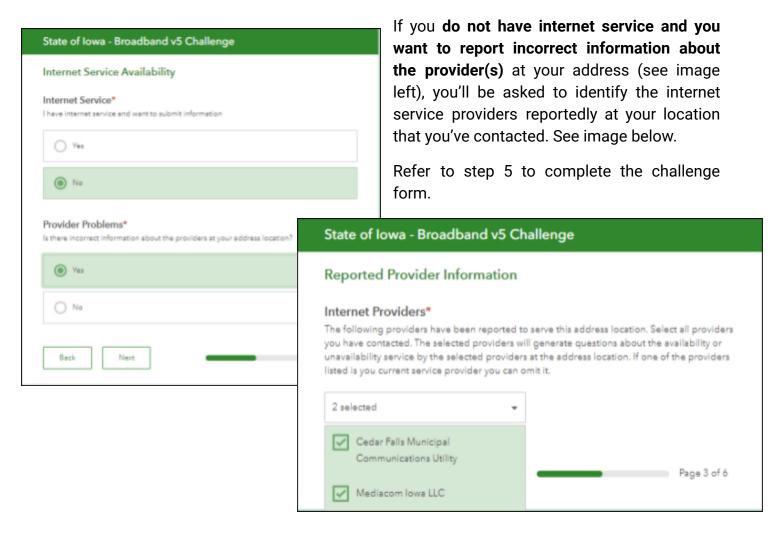


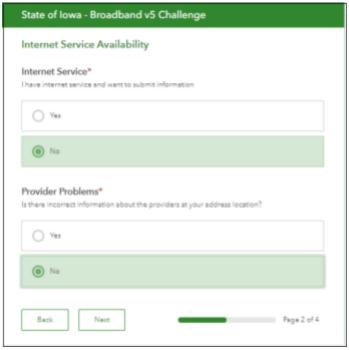
- 2. The next screen will ask you questions about your current internet provider and connection. If you don't know your internet technology or the speed package you are subscribed to, you will have to review an invoice or contact your provider. These responses are required to submit the form.
- 3. If you choose the option "My service is slower than what is reported on the map," you will be required to run a speed test. You must physically be at the location you are challenging to run the

test. Simply click Go to start the test. When completed, you'll be returned to the form.

- 4. The information from the speed test will auto-populate the form. Click Next.
- 5. The next screen will prompt you to answer questions about all the other providers reporting service at your location. You must contact the provider to address your concerns prior to submitting this challenge. The response from the provider will inform your reason for challenge. When you answer No to Service Availability, a list of challenge bases will become available to you to choose from.
- 6. The last page asks for your email address and name. Please ensure you have entered your email address accurately. When the Office makes a decision regarding your challenge, you will be contacted via email.







If you do not have internet service and you do not want to report incorrect information about the provider(s) at your address (see image left), a challenge will not be created.